PANATTONI PARK Jelenia Góra

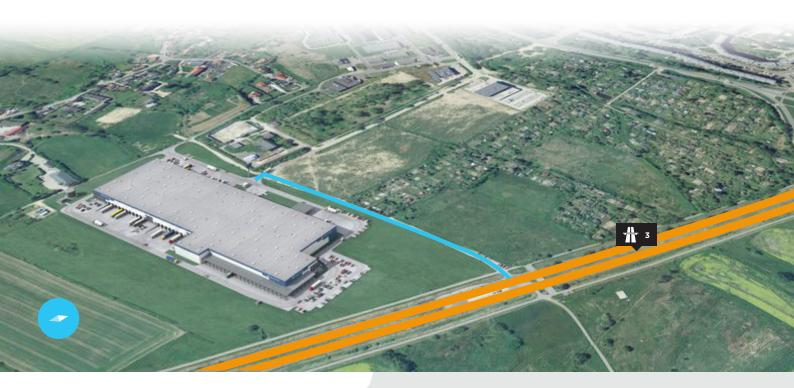
PLANNED AREA: 25,393 sq m



Panattoni Park Jelenia Góra offers 27,344 sq m of industrial space suitable for light production, logistic and e-commerce activities.

ZIELONA GÓRA 182 km, 110 min

CZECH BORDER 37 km, 45 min WROCŁAW 117 km, 100 min



LOCATION IS KEY

DEVELOPMENT SPACE

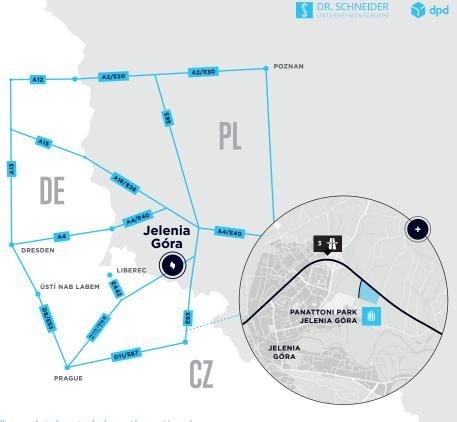
Panattoni Park Jelenia Góra offers 27,344 sq m of industrial space suitable for light production, logistic and e-commerce activities.

ACCESS

The park is located along the national road 3 Świnoujście-Jakuszyce road, which connects Jelenia Góra with the Baltic Sea, and further with the Scandinavian countries.

LOCATION

The location is an excellent address for tenants who trade with Poland's western neighbors or have logistical connections with companies in Western markets.



The park is located along the national road 3 Świnoujście-Jakuszyce road.

BUILDING INFORMATION

 Building 1.1
 9,314 sq m

 Building 1.2
 13,510 sq m

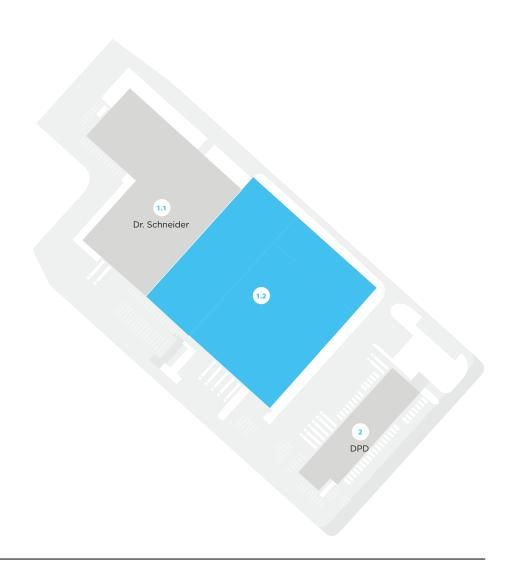
 Building 2
 2,569 sq m

WAREHOUSE

Column grid 12 x 22,5 Clear height 10 m ESFR sprinkler system Light intensity in the hall 200 lx Skylights min 2% Floor loading 5 t/sq m

OFFICE PREMISES

Clear height 3 m Light intensity 500 lux Built to suit solution



STANDARD TECHNICAL SPECIFICATION

1 SUPPORTING STRUCTURE

Pad or pilot foundations, insulated plinth panels up to 30 cm above floor.

6 HALL INSTALLATIONS

Gas Sahara heaters or infrared gas radiators, heating according to norms for warehousing.

2 FLOOR

Fibre reinforced concrete floor, PE membrane, cut joints, 18 cm thick, surface treated with hardener.

7 PRODUCTION UPGRADE (OPTIONAL)

Increased façade and roof insulation.

3 ROOI

Corrugated steel sheets, mineral wool insulation, PVC membrane.

8 OFFICES

2 level custom designed in-built, incl. offices, socials, locker rooms, day room, excl. furniture and appliance.

4 FAÇADE

Horizontal sandwich panels with mineral wool insulation.

9 OUTSIDE AREAS

Hard areas from concrete pavers, sloped for drainage.

5 DOCKS

1x electrically operated 3 x 3.2 m dock for each 1.000 sq m of hall.

